


### Clover

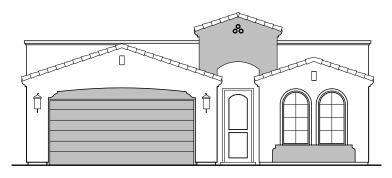
1,630 Square Feet Community: Hillside Park Estates

#### EXTENDEI PATIO PATIO 9'-1" CEILING 11'-0" x 8'-6" MASTER 9'.1' BEDROOM 9'-1" CEILING 16'-3" x 13'-0" BARN DOOR <u>М. ВАТН</u> CLG. $\odot$ WIC GREAT ROOM 10'-1" CEILING BEDROOM 2 9'-1" CEILING 17'-4" x 19'-1" 10'-4" x 12'-8 FIRE PLACE OPTION BEAM TREATMENT BATH $( \cdot )$ BAT O $(\cdot)$ KITCHEN 9'-1" CEILING 16'-4" x 10'-3" GOURMET KITCHEN OPTION BEDROOM 3 9'-1" CEILING 10'-1" x 11'-4" 0 UTIL. 60 06 CABINETS ABOVE WASHER DRYER OPTION $\circ \square$ TANKLES WATER HEATER OPTION BUILT-IN SHELF OPTION FOYER GARAGE 10'-1" 9'-1" CEILING DINING 20'-7" x 20'-7 9'-1" CEILING 11'-1" x 10'-5" PORCH 0'-1" CLG





Tuscan (T)



### Spanish Colonial (S)

### Garage Orientation: Left Right

] Home is complete and accepted as built. \_\_\_\_\_

Home construction is in process, buyer accepts all option locations.

© 2020 Hakes Brothers, Floor plans, elevations, and specifications are subject to change without notice. The above floor plan and elevations are artistic representations only and are not exact schematics of the home. The actual home may vary in dimensions and layout. For more information, see a sales representative. Clover 1630 TS 12.07.20



LOW VOLTAGE LEGEND DESCRIPTION

CABLE TV

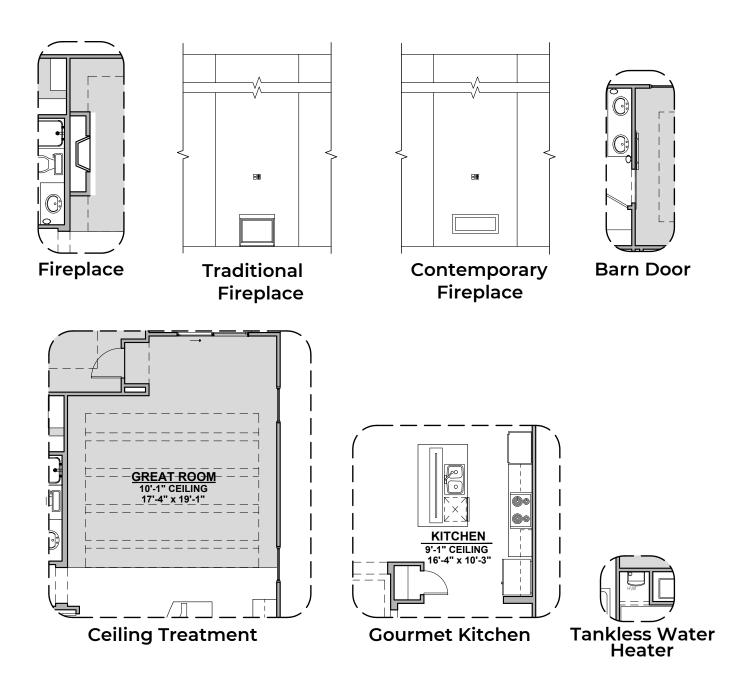
CAT 5 DATA

LOGO

.

## **Clover Options**

1,630 Square Feet **Community: Hillside Park Estates** 





# **Clover Options**

1,630 Square Feet Community: Hillside Park Estates

