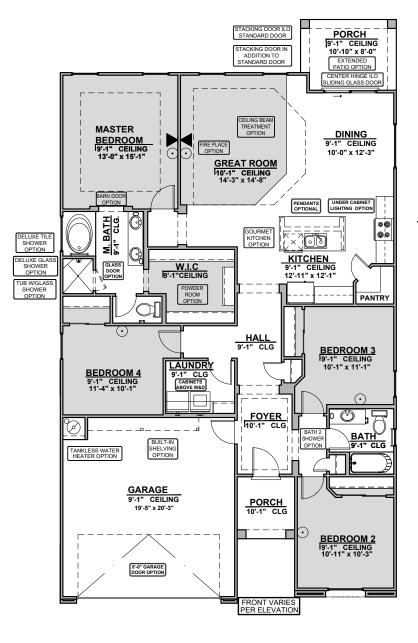


Valencia

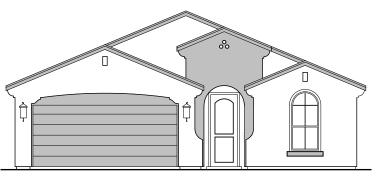
1,740 Square Feet Community: Summer Sky

LOW VOLTAGE LEGEND		
LOGO	DESCRIPTION	
\odot	CABLE TV	
Y	CAT 5 DATA	





Ranch (R)



Southwest (S)

Garage Orientation: Left Right

___ Home is complete and accepted as built._____

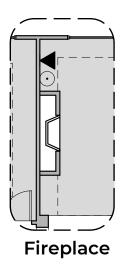
☐ Home construction is in process, buyer accepts all option locations.____

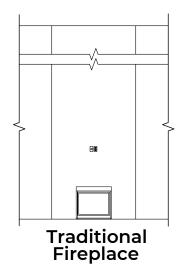


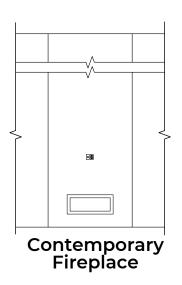
Valencia Options

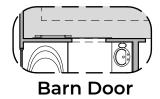
1,740 Square Feet Community: Summer Sky

LOW VOLTAGE LEGEND	
LOGO	DESCRIPTION
\odot	CABLE TV
Y	CAT 5 DATA



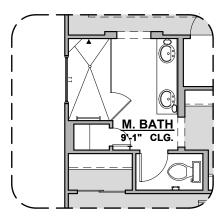




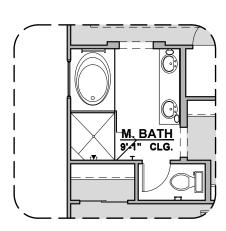








GLASS DOOR OPTION S'-1" CLG.



Deluxe Glass Shower

Deluxe Tile Shower

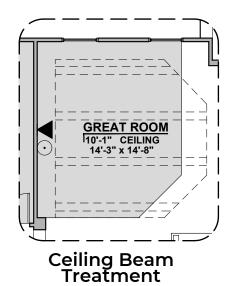
Tub w/ Glass Shower

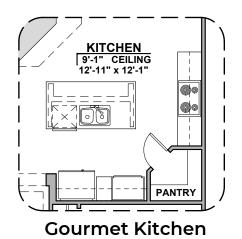


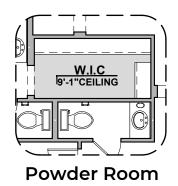
Valencia Options

1,740 Square Feet Community: Summer Sky

LOW VOLTAGE LEGEND	
LOGO	DESCRIPTION
\odot	CABLE TV
Y	CAT 5 DATA









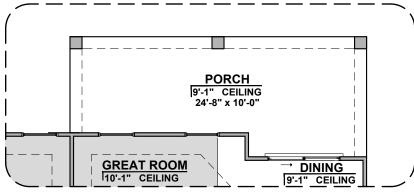
Bath 2 Shower



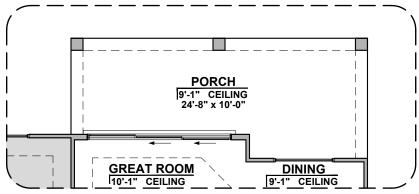
Valencia Options

1,740 Square Feet Community: Summer Sky

LOW VOLTAGE LEGEND		
LOGO	DESCRIPTION	
\odot	CABLE TV	
Y	CAT 5 DATA	

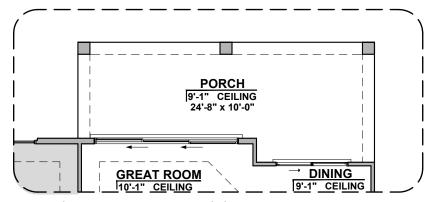


Extended Patio



Stacking Door ILO Standard Door

*Includes Tile in Great Room & Extended Patio



Stacking Door In Addition To Standard Door

*Includes Tile in Great Room & Extended Patio