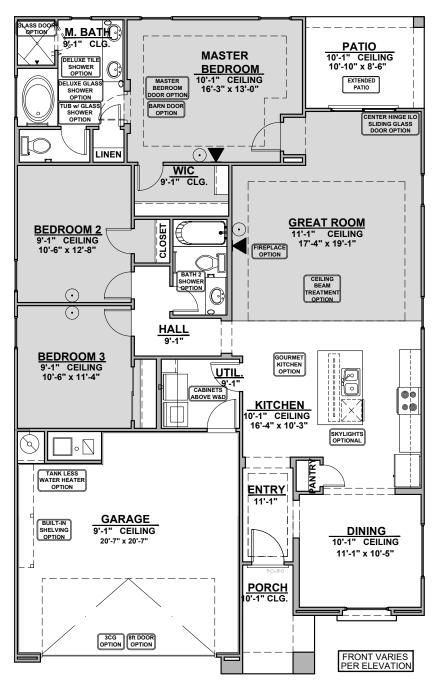
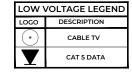


Robledo II

1,630 Square Feet

Community: The Trails @ Metro 1





Garage Orientation: Left Right

☐ Home is complete and accepted as built._____

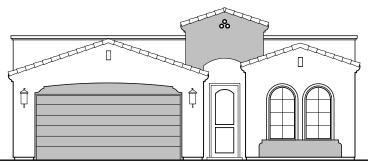
☐ Home construction is in process, buyer accepts all option locations._____



Robledo II

1,630 Square Feet

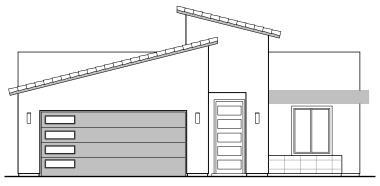
Community: The Trails @ Metro 1



Spanish Colonial (A)



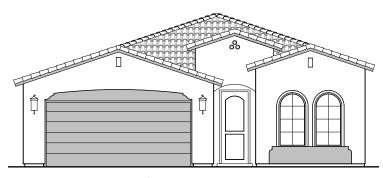
Tuscan (B)



Contemporary (C)



Andalusian (D)



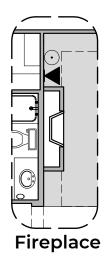
Mediterranean (E)

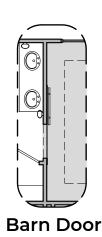


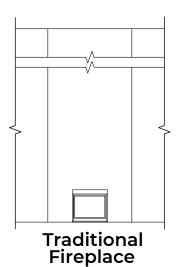
Robledo II Options

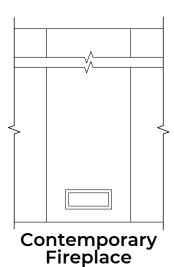
1,630 Square Feet Community: The Trails @ Metro 1

LOW VOLTAGE LEGEND	
LOGO	DESCRIPTION
\odot	CABLE TV
Y	CAT 5 DATA



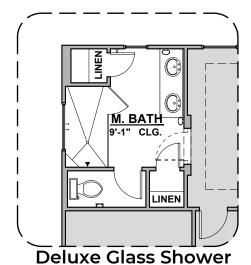


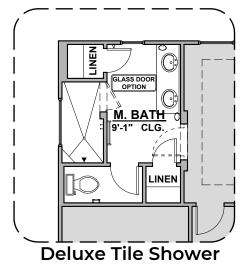


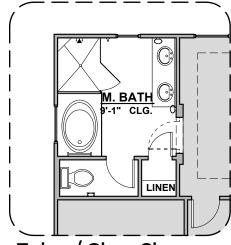












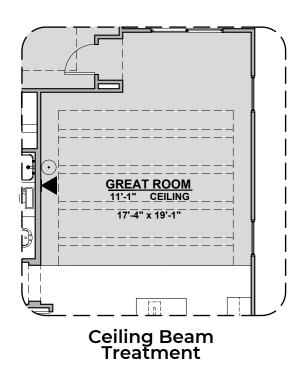
Tub w/ Glass Shower

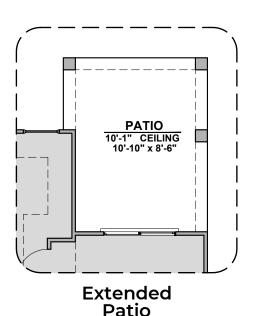


Robledo II Options

1,630 Square Feet Community: The Trails @ Metro 1

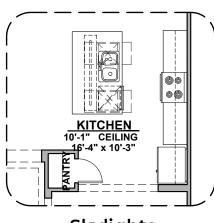
LOW VOLTAGE LEGEND	
LOGO	DESCRIPTION
\odot	CABLE TV
Y	CAT 5 DATA



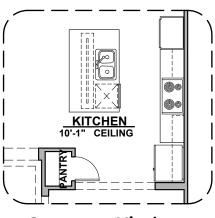




Bath 2 Shower



Skylights

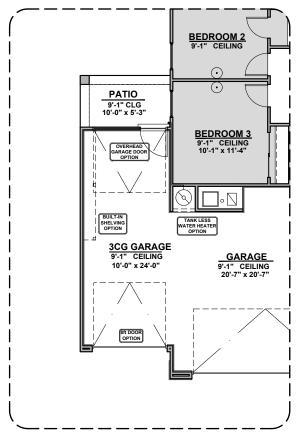


Gourmet Kitchen

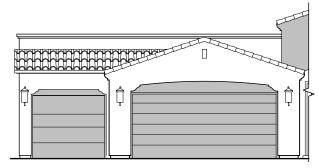


Robledo II Options

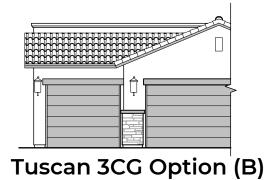
1,630 Square Feet Community: The Trails @ Metro 1

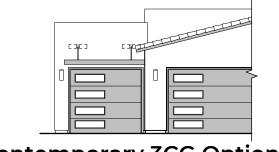


3rd Car Garage Option

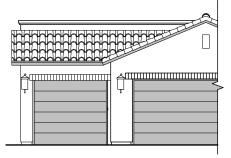


Spanish Col. 3CG Option (A)

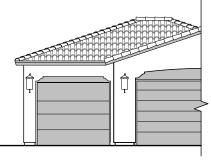




Contemporary 3CG Option (C)



Andalusian 3CG Option (D)



Mediterranean 3CG Option (E)