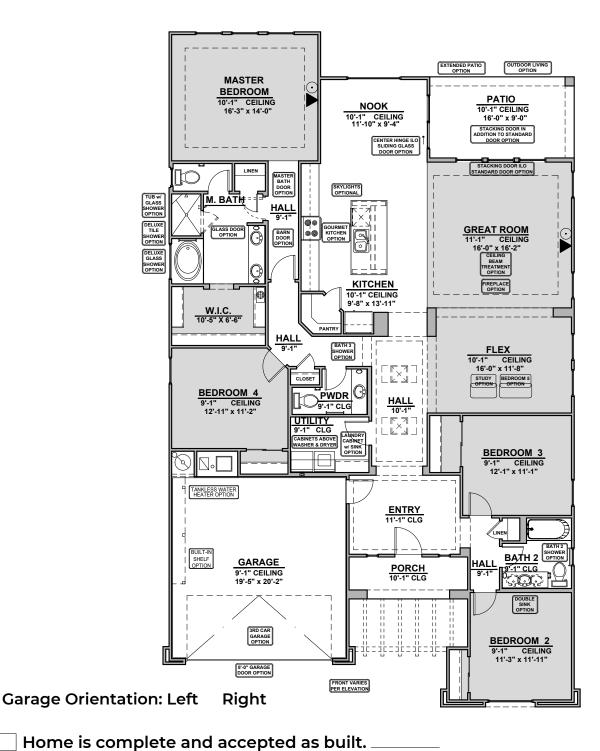


Silverleaf

2,350 Square Feet Community: Red Hawk Estates

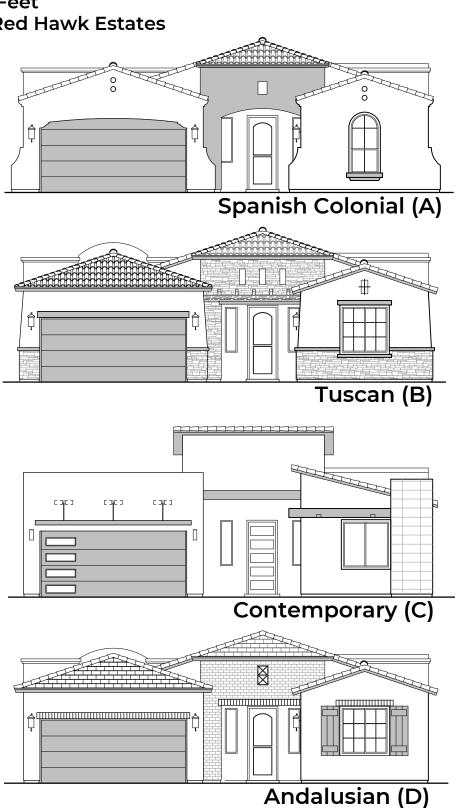
LOW \	LOW VOLTAGE LEGEND	
LOGO	DESCRIPTION	
\odot	COAXIAL CABLE	
Y	DATA	
	ISP JUNCTION	



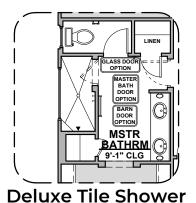
© 2022 Hakes Brothers, Floor plans, elevations, and specifications are subject to change without notice. The above floor plan and elevations are artistic representations only and are not exact schematics of the home. The actual home may vary in dimensions and layout. For more information, see a sales representative. Silverleaf 939 ABCD 10.20.22

Home construction is in process, buyer accepts all option locations.

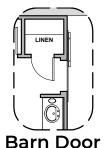


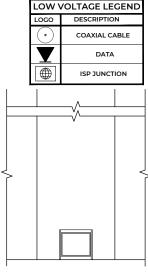




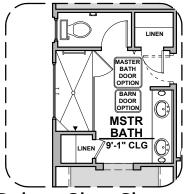








Door Traditional FP



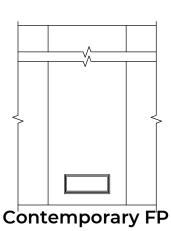
Deluxe Glass Shower



Bath 2 Shower



Tankless Water Heater



GREAT ROOM
Fireplace

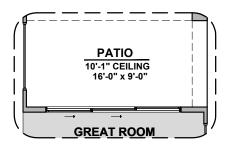
Tub w/ Glass Shower

STUDY
9'-1" CEILING
15'-9" x 11'-5"

BEDROOM 3

Study Room




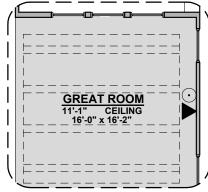


Stacking Door ILO Standard Door

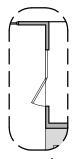


Stacking Door in Addition to Standard Door

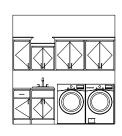




Ceiling Beam Treatment



Center Hinge ILO Sliding Glass Door



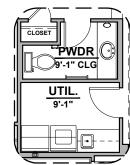
Cabs. above W & D & Sink Option



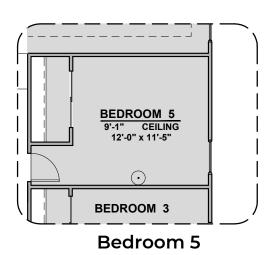
Cabinets above Washer & dryer

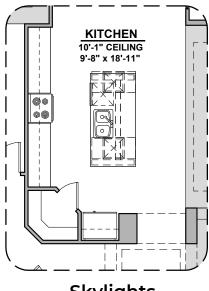


w/ Sink

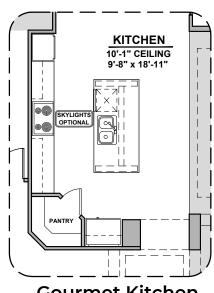


Laundry Cabinet Laundry Cabinet w/Sink





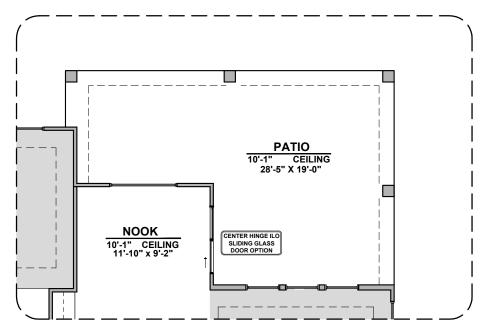
Skylights



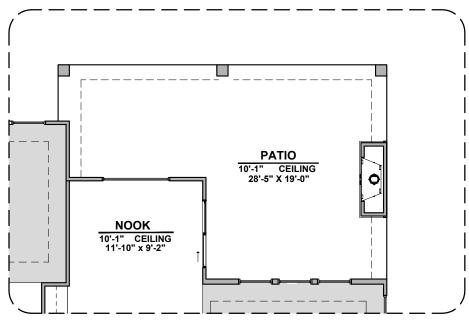
Gourmet Kitchen



LOW VOLTAGE LEGEND	
LOGO	DESCRIPTION
\odot	COAXIAL CABLE
lacksquare	DATA
	ISP JUNCTION



Extended Patio



Outdoor Living



