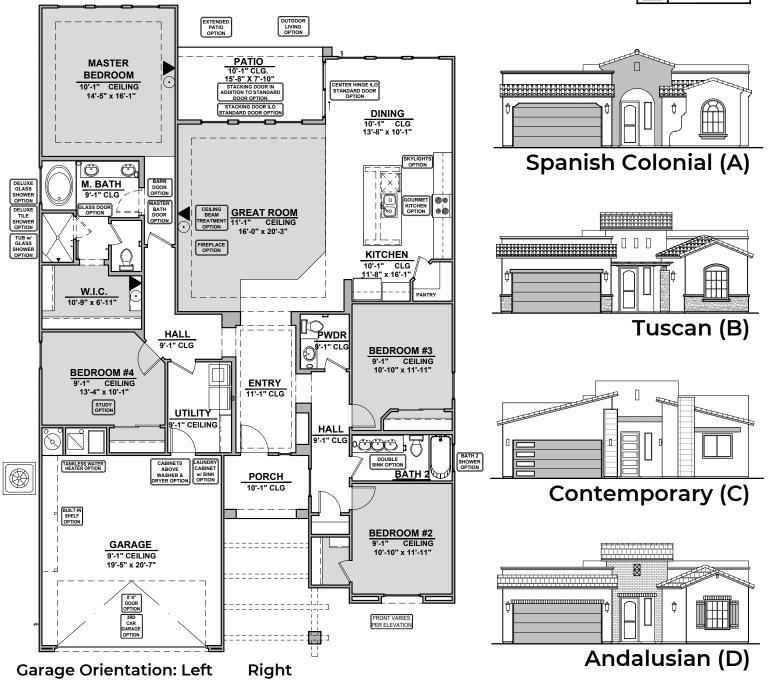


Mesquite

2,144 Square Feet Community: Sonoma Ranch

LOW \	LOW VOLTAGE LEGEND	
LOGO	DESCRIPTION	
\odot	COAXIAL CABLE	
lacksquare	DATA	
	ISP JUNCTION	



☐ Home is complete and accepted as built. _____

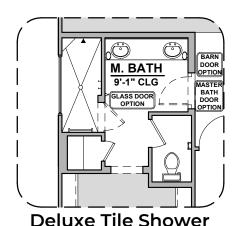
☐ Home construction is in process, buyer accepts all option locations. ____

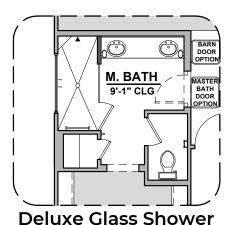


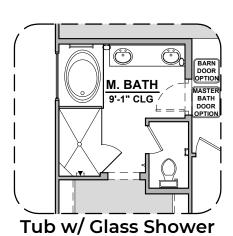
Mesquite Options

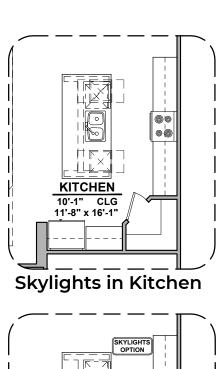
2,144 Square Feet Community: Sonoma Ranch

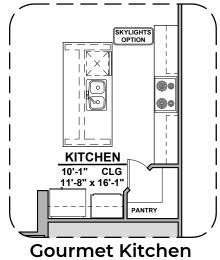
LOW \	LOW VOLTAGE LEGEND	
LOGO	DESCRIPTION	
\odot	COAXIAL CABLE	
lacksquare	DATA	
\bigoplus	ISP JUNCTION	

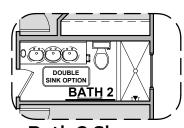


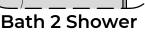


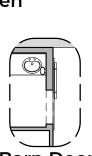




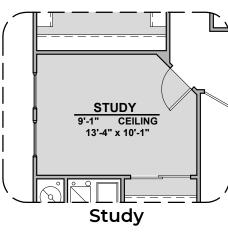


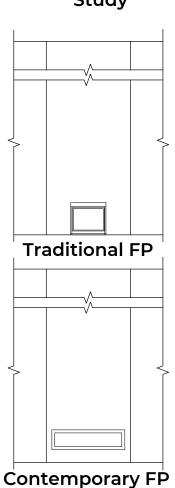






Barn Door

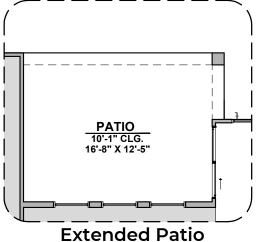






Mesquite Options

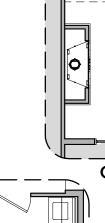
2,144 Square Feet Community: Sonoma Ranch



GREAT ROOM CEILING

18'-0" x 20'-3"

Ceiling Beam Treatment



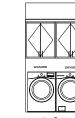


Outdoor Living



Laundry Cabinet w/Sink

UTILITY 9'-1" CEILING

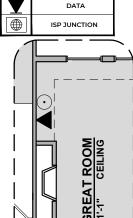


Tankless Water Heater



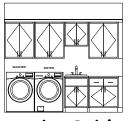
w/Sink

Cabinets above W&D

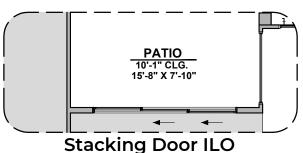


DESCRIPTION COAXIAL CABLE

Fireplace



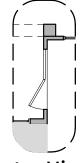
Laundry Cabinet w/ Sink & Cab. above W&D



Standard Door

PATIO 10'-1" CLG. 15'-8" X 7'-10"

Stacking Door in Addition to **Standard Door**

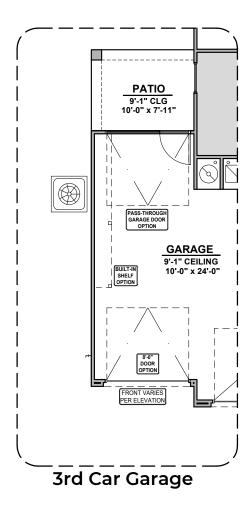



Center Hinge ILO Standard

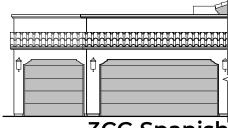


Mesquite Options

2,144 Square Feet Community: Sonoma Ranch







3CG Spanish Colonial (A)

