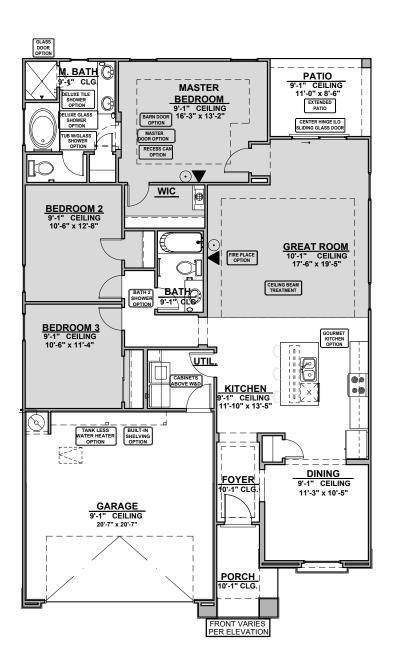


## Sierra

1,630 Square Feet Community: Parkhill Estates 8C

LOW \	LOW VOLTAGE LEGEND	
LOGO	DESCRIPTION	
$\odot$	COAXIAL CABLE	
	DATA	
	ISP JUNCTION	





Ranch (R)



Southwest (S)

Garage Orientation: Left Right

\_\_\_ Home is complete and accepted as built. \_\_\_\_\_

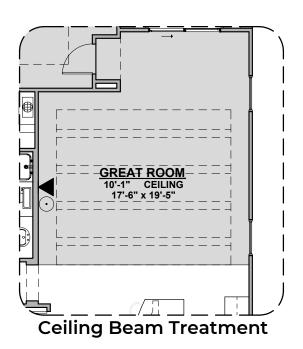
Home construction is in process, buyer accepts all option locations.

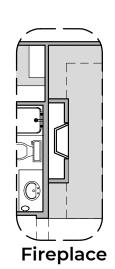


## Sierra

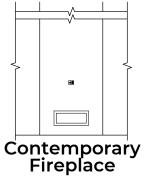
1,630 Square Feet Community: Parkhill Estates 8C

LOW VOLTAGE LEGEND	
LOGO	DESCRIPTION
$\odot$	COAXIAL CABLE
Y	DATA
	ISP JUNCTION

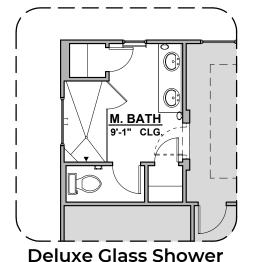


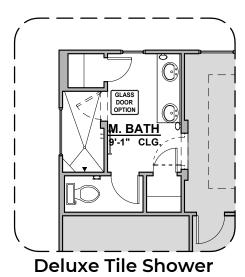


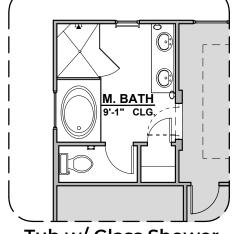












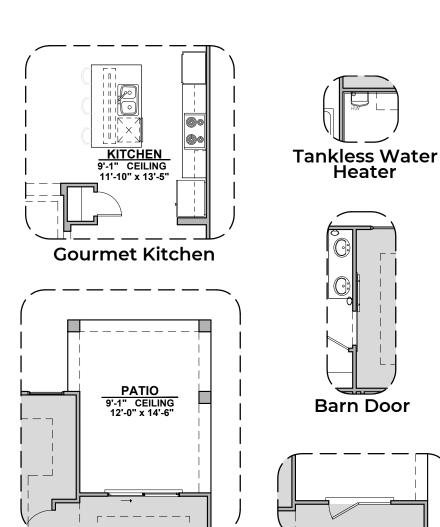
Tub w/ Glass Shower



## Sierra

1,630 Square Feet Community: Parkhill Estates 8C

LOW VOLTAGE LEGEND	
LOGO	DESCRIPTION
$\odot$	COAXIAL CABLE
	DATA
	ISP JUNCTION



**Extended Patio** 

Center Hinge ILO Sliding Glass Door