
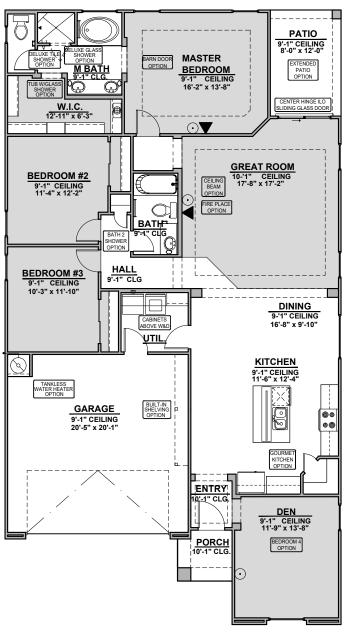


## Sombra

1,860 Square Feet

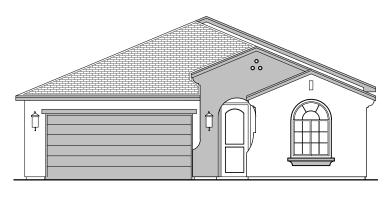
Community: Parkhill Estates 8C







Ranch (R)



Southwest (S)

Garage Orientation: Left Right

Home is complete and accepted as built. \_\_\_\_\_


 $\square$  Home construction is in process, buyer accepts all option locations.  $\_$ 

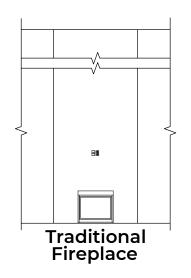


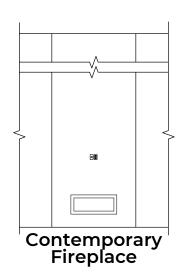
## **Sombra Options**

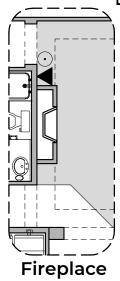
1,860 Square Feet

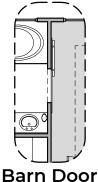
Community: Parkhill Estates 8C



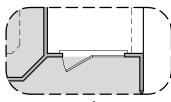








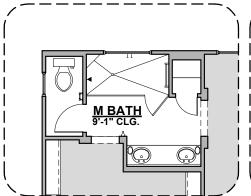




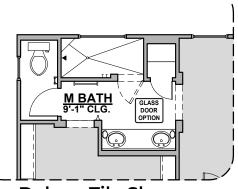


Bath 2 Shower

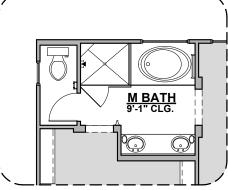
Center Hinge ILO Sliding Glass Door



Deluxe Glass Shower



**Deluxe Tile Shower** 



Tub w/ Glass Shower



## **Sombra Options**

1,860 Square Feet Community: Parkhill Estates 8C

LOW VOLTAGE LEGEND	
LOGO	DESCRIPTION
$\odot$	COAXIAL CABLE
	DATA
	ISP JUNCTION

