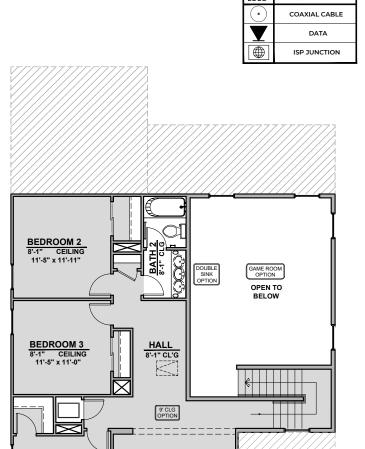
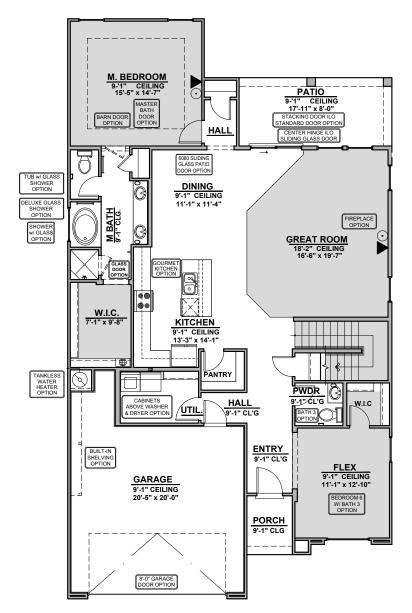
LOW VOLTAGE LEGEND



Capitan

2,675 Square Feet Community: Parkhill Estates 8C





First Floor Plan

Garage Orientation: Left

Second Floor Plan

LOFT '-1" CEILING 14'-4" x 14'-6"

STUDY ILO LOFT OPTION

BEDROOM 4 8'-1" CEILING 11'-5" x 11'-0"

Home is complete and accepted as built.

Right

___ Home construction is in process, buyer accepts all option locations. ____



Capitan Elevations

2,675 Square Feet Community: Parkhill Estates 8C



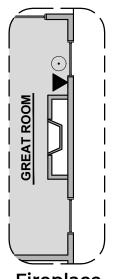




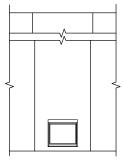
Capitan Options 2,675 Square Feet

Community: Parkill Estates 8C

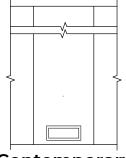
	LOW \	LOW VOLTAGE LEGEND		
	LOGO	DESCRIPTION		
	\odot	COAXIAL CABLE		
		DATA		
		ISP JUNCTION		



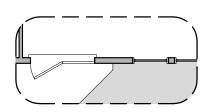
Fireplace



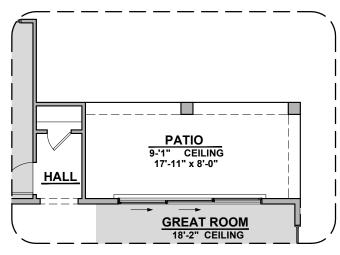
Traditional Fireplace



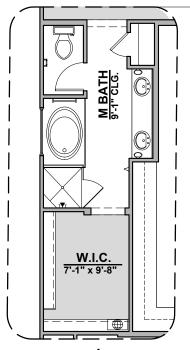
Contemporary Fireplace



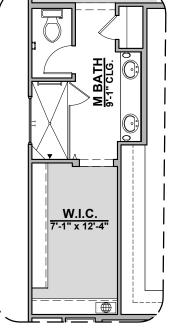
Center Hinge ILO Sliding Glass Door



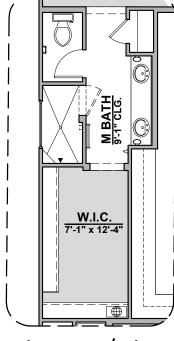
Stacking Door ILO Standard Door



Tub w/ Glass **Shower**



Deluxe Glass Shower




Shower w/ Glass

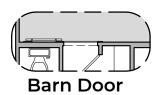


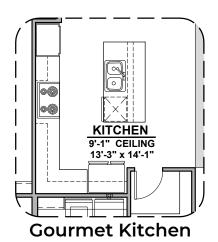
Capitan Options 2,675 Square Feet

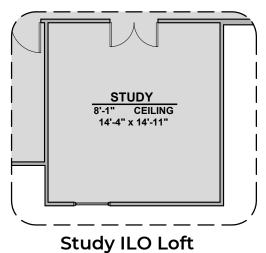
Community: Parkhill Estates 8C





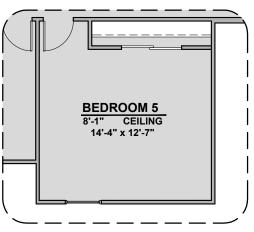








BATH 3 9'-1" CL'G W.I.C BEDROOM 6 9'-1" CEILING 11'-1" x 12'-10" Bedroom 6 w/ Bath 3



Bedroom 5 ILO Loft



Capitan Options 2,675 Square Feet

2,675 Square Feet Community: Parkhill Estates 8C

LOW \	LOW VOLTAGE LEGEND		
LOGO	DESCRIPTION		
\odot	COAXIAL CABLE		
Y	DATA		
	ISP JUNCTION		

