
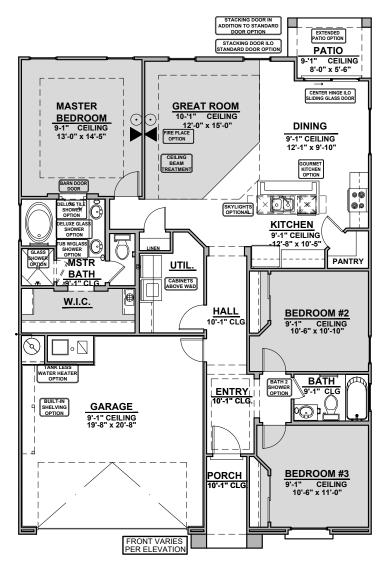
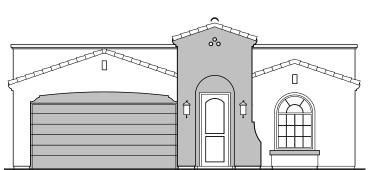


Shalem

1,473 Square Feet Community: Hillside Park







Spanish Colonial (A)



Tuscan (B)

Garage Orientation: Left Right

Home is complete and accepted as built. _____


Home construction is in process, buyer accepts all option locations.

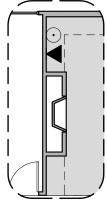


Shalem Options

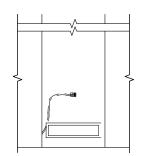
1,473 Square Feet

Community: Hillside Park

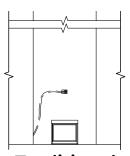




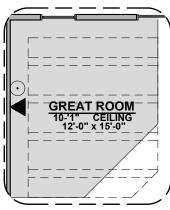
Fire Place



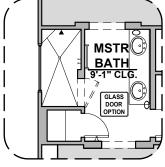
Contemporary FirePlace



Traditional FirePlace



Ceiling Beam Treatment



Deluxe Tile Shower

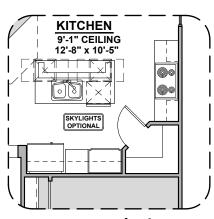


Tub w/ Glass Shower

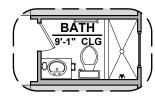


Deluxe Glass Shower

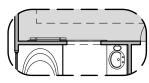




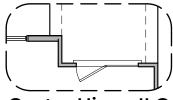
Gourmet Kitchen



Bath 2 Shower



Barn Door



Center Hinge ILO Sliding Glass Door

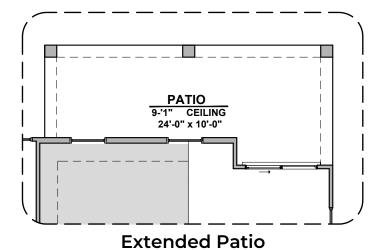


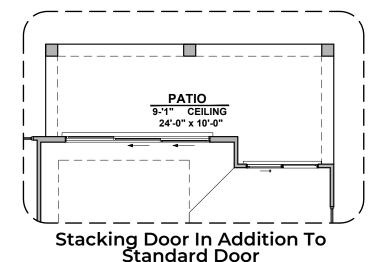
Shalem Options

1,473 Square Feet

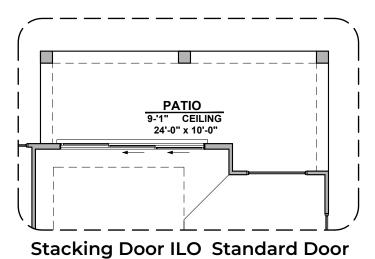
Community: Hillside Park

LOW VOLTAGE LEGEND		
LOGO	DESCRIPTION	
\odot	COAXIAL CABLE	
Y	DATA	
	ISP JUNCTION	





*Includes Tile in Great Room & Extended Patio



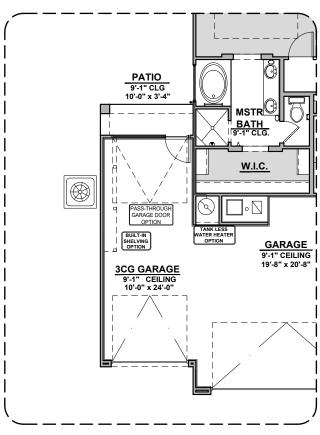
*Includes Tile in Great Room & Extended Patio



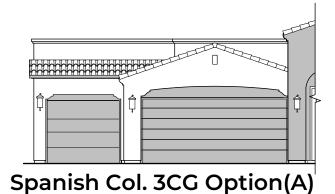
Shalem Options

1,473 Square Feet Community: Hillside Park

LOW \	LOW VOLTAGE LEGEND	
LOGO	DESCRIPTION	
\odot	COAXIAL CABLE	
Y	DATA	
	ISP JUNCTION	



3rd Car Garage Option



Tuscan 3CG Option (B)